

XPT801

SOUND LEVEL METER AND FREQUENCY ANALYSER

INTRODUCTION

XPT801 is the model, within the **Expert Line** sound level meter range, with a price-performance ratio optimized through a **light** set of features and performances matched with respect to the applications of interest.

It is based on a **scalable platform** that can be adapted to the growing requirements of acoustic professionals. The needs for accuracy, high performance and ease of use have been satisfied thanks to the use of the latest technologies and a careful evaluation of the suggestions of experts in the sector.

Features and performances are offered in a **light** version compared to the top of the range, to provide the acoustician with an instrument of excellent price-performance value but complete and reliable for applications of interest such as environmental noise, workplace noise exposure assessment, or diverse industrial and laboratory applications.

FEATURES

Compact and lightweight

Ergonomic design for one-hand operation allows easy transport and use in various locations, facilitating on-site noise assessments.

High versatility

Interchangeable microphones with auto-identification (Sensor Digital Interface) Wide range of applications in a single upgradable device

Large Color Touch Screen Display

4.3" vibrant color touch screen display

Unyielding Durability

Rugged materials for harsh field conditions

Versatile Storage Options

Internal from 4GB on eMMC, µSD

Seamless Wireless Connectivity

Data transfer and remote control

Embedded Wi-Fi, 4G LAN, USB-C, RS232/485 interfaces

High Dynamic Range

Dynamic range exceeding 120dB

Long-lasting Battery Life

Internal rechargeable battery with smart power management

Supports more than 24 hours of continuous measurement campaigns

Automated Event Identification

Unattended noise monitoring with automatic audio recordings

Advanced Trigger and Logging Capabilities

Unique logging features and advanced trigger logic with exceedances detection on broad levels and spectrum masks





OPTIMISED PRICE-PERFORMANCE

Features and performances are offered in a light version compared to the top of the range



ENHANCED USER EXPERIENCE

User-friendly Interface

Intuitive user interaction through smartphone-like gestures; possibility to manage functionalities even with the use of 3 buttons keyboard.



CLASS 1 ACCORDING TO IEC 61672:2013

High precision and compliance with international standards ensure that the data collected is accurate and reliable, supporting compliance with regulations.



EASY CONFIGURATION

Reduce significantly complex onsite configurations using internal customizable or factory apps.



AT-A-GLANCE INFORMATION

The status bar provides immediate visual feedback on essential device statuses, reducing the need for users to navigate through menus.



FIRMWARE UPGRADES

Enhances device performance and stability. Unlocks new features and functionalities. Over-the-air (OTA) updates of firmware and new options.



Environmental Noise Assessment

Urban Noise Monitoring: Evaluate noise pollution in city environments to support urban planning and noise control measures.

Construction Site Monitoring: Measure noise impact on surrounding areas and ensure compliance with noise regulations during construction projects.

Residential Noise Studies: Assess and mitigate noise levels in residential areas to improve living conditions and public health.



Occupational Noise

Noise Exposure Assessment: Helps in assessing noise exposure levels to protect public health and safety, particularly in workplaces and residential areas. Robust body design and operation even via keyboard in harsh environments

Industrial Noise Assessment: Monitor and manage noise levels in industrial settings to protect worker health and comply with regulations.



Product Noise Testing

Enhanced Product Quality: Ensures that products meet noise level standards, improving customer satisfaction and product quality.

Regulatory Compliance: Helps manufacturers comply with noise regulations ensuring smooth market entry.

Efficient Testing Process: Streamlines the noise testing process with real-time data, continuous monitoring, and comprehensive analysis tools. Versatile Applications: Suitable for a wide range of products and testing environments, offering flexibility and adaptability.

Data management

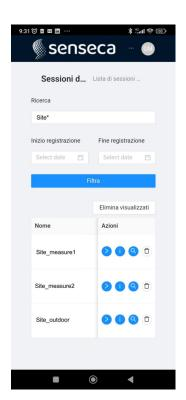
Data stored in the new sound level meters XPT800 and XPT801 are manually archived* or automatically synchronized (only with Push option for XPT80x via Wi-Fi, Lan or 4G device) in the cloud service through the NS Storage web application.

Data stored and organized in workspaces protected by access credentials can be viewed by the workspace owner as graphs and tables through any device equipped with a web browser connected to the Internet and can be exported in text format.

Workspace owners can share their data with any user by assigning, for example to a collaborator, specific (revocable) permissions for the use of one or more workspaces.

The data in the workspaces are directly accessible through the NS-ENS software and can be downloaded and archived locally for analysis.

*Limited free storage space.



NS Storage for mobile





Technical specifications

MC801: Free field $\frac{1}{2}$, 25 mV/Pa sensitivity; 0 V; IEC 61094-4 WS2F, 10 Hz-20 KHz. Inputs Microphone

MP801: preamplifier, automatic detection of model and calibration data.

SDI (Sensor Digital Interface). CTC automatic electric calibration

> 120 dB Measuring ranges Dynamic range

Linear A (1 kHz) 25 dB - 137 (140 pk) (with MC801 microphone, Operating 27 dB - 137 (140 pk) MP801preamplifier) Range Ζ 30 dB - 137 (140 pk)

A, C + B or Z (user selection). 3 simultaneous Frequency weightings

Time constants Fast, Slow, Impulse, Peak simultaneous **Averaging** Linear, exponential, moving, max, min

Parameters* $Lp, Leq, Lleq, SEL, L_{\min/\max}, L_{\text{peak}}, Level \ diff. \ (i.e. \ LCeq-LAeq), LUp, LUeq \ (\textit{User between two sel. bands}), LAFT, \\ Level \ diff. \ (i.e. \ LCeq-LAeq), LUp, LUeq \ (\textit{User between two sel. bands}), LAFT, \\ Level \ diff. \ (i.e. \ LCeq-LAeq), LUp, LUeq \ (\textit{User between two sel. bands}), LAFT, \\ Level \ diff. \ (i.e. \ LCeq-LAeq), LUp, LUeq \ (\textit{User between two sel. bands}), LAFT, \\ Level \ diff. \ (i.e. \ LCeq-LAeq), LUp, LUeq \ (\textit{User between two sel. bands}), LAFT, \\ Level \ diff. \ (i.e. \ LCeq-LAeq), LUp, LUeq \ (\textit{User between two sel. bands}), LAFT, \\ Level \ diff. \ (i.e. \ LCeq-LAeq), LUp, LUeq \ (\textit{User between two sel. bands}), LAFT, \\ Level \ diff. \ (i.e. \ LCeq-LAeq), LUp, LUeq \ (\textit{User between two sel. bands}), LAFT, \\ Level \ diff. \ (i.e. \ LCeq-LAeq), LUp, LUeq \ (\textit{User between two sel. bands}), LAFT, \\ Level \ diff. \ (i.e. \ LCeq-LAeq), LUp, LUeq \ (\textit{User between two sel. bands}), LAFT, \\ Level \ diff. \ (i.e. \ LCeq-LAeq), LUp, LUeq \ (\textit{User between two sel. bands}), LAFT, \\ Level \ diff. \ (i.e. \ LCeq-LAeq), LUp, LUeq \ (\textit{User between two sel. bands}), LAFT, \\ Level \ diff. \ (i.e. \ LCeq-LAeq), LUp, LUeq \ (\textit{User between two sel. bands}), \\ LAFT, \ (i.e. \ LCeq-LAeq), LUp, LUeq \ (\textit{User between two sel. bands}), \\ LAFT, \ (i.e. \ LCeq-LAeq), LUp, LUeq \ (\textit{User between two sel. bands}), \\ LAFT, \ (i.e. \ LCeq-LAeq), LUp, LUeq \ (\textit{User between two sel. bands}), \\ LAFT, \ (i.e. \ LCeq-LAeq), LUp, LUeq \ (\textit{User between two sel. bands}), \\ LAFT, \ (i.e. \ LCeq-LAeq), LUp, LUeq \ (\textit{User between two sel. bands}), \\ LAFT, \ (i.e. \ LCeq-LAeq), LUp, LUeq \ (\textit{User between two sel. bands}), \\ LAFT, \ (i.e. \ LCeq-LAeq), LUp, LUeq \ (\textit{User between two sel. bands}), \\ LAFT, \ (i.e. \ LCeq-LAeq), LUp, LUeq \ (\textit{User between two sel. bands}), \\ LAFT, \ (i.e. \ LCeq-LAeq), LUp, LUeq \ (\textit{User between two sel. bands}), \\ LAFT, \ (i.e. \ LCeq-LAeq), LUp, LUeq \ (\textit{User between two sel. bands}), \\ LAFT, \ (i.e. \ LCeq-LAeq), LUeq \ (\textit{User between two sel. bands}), \\ LAFT, \$

LAFTeq (TaktMax), Lp^{1/1}, Lp^{1/3}, Leq^{1/1}, Leq^{1/3}, Ln (0.1%-99.9%), pL *For more details about measurement parameters see user manual

Spectral Analysis Octave Real time, 1/1 octave, 32 Hz to 16 kHz, IEC 61260-1:2014

Real time, 1/3 octave 10 Hz to 20 kHz, IEC 61260-1:2014

Noise Criteria NC, NR, RNC, RC

Statistical Analysis Broad band: 7xLn selectable percentile levels (0.1%-99.9%).

Probability/Cumulative distribution.

Audio Recording Mode: continuous, manual or event triggered. Resolution 16, 24, 32-bit.

Audio-band: 10, 20 KHz. Format: Wave or compressed (ADPCM (1))

Line out Microphone input on 3.5 mm jack

Measurement Control Start, stop, pause, reset, back-erase, continue, event marking, manual audio recording.

Measure timer from 1 s to 23:59:59 hrs

Calibration Acoustic Manual or automatic (tone detection). Calibrations history: date/time, dB correction.

Free Field, Random Incidence, environmental and shield corrections

Broad band **Triggers** Single or multiple (OR/AND) on broad-band levels, levels difference, Ln

> Spectra On 1/1 or 1/3 oct. masks. Single - All bands mode. Max, min thresholds editable (man or json file)

Storage Physical Embedded 4GB eMMC and up to 64 GB µSD (TBA)

> Cloud Upload to cloud storage service (NS-Storage). Manual or automatic (Push)

Archive List, preview and plots with zoom function of stored data. Manual data upload on NS-Storage cloud

Datalogging Time history: independent Standard, Report steps.

Standard: 100/200/500 ms/1 s.

Reports: 10/20/30 s, 1/2/5/10/20/30/60 m Events: triggered broad-band, octave, Ln values Globals: Continuous, Daily integrations

Notes (for more information contact sales department):

- some hardware and firmware features may be subject to the purchase of specific options. - some features and applications may be under development (planned) and available later (TBA)

- specifications may be subject to change without notice.

⁽¹⁾ Planned functionality



Views SI M 6 user selectable parameters with easy-to-read numbers; Levels difference (selectable); Bar graph of 3

broadband levels; Alarms display on exceedances

Table Broad-band parameters, weightings & time const. all in parallel: Inst., Average, Max-Min.

> 7 x Ln percentiles broad-band Spectrum: Inst, Min, Max, Avg

Exceedances: ongoing exceedances; no of occurrences (SLM, Markers, audio.)

Histograms: up to 4 selectable. Values @cursor position. Overall A, C, Z, User Frequency

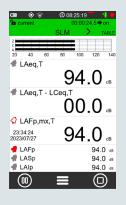
spectrum 1/1 or 1/3 octave; Selectable linear or weighted spectrum; Time constants: Fast or Slow; Avarage: Lin


Type: Inst, Avg, Max, Min, Rep-Avg, Rep-Max, Rep-Min, Evn-Avg, Evn-Max, Evn-Min

Time history Simultaneous display of up to 4 selectable parameters with display/hide feature. 1xAudio and 4xEvent-Marker

as presence-coloured bars. 3xBroad-band values bars. Cursor with inst. level and time display.

Statistics(1) Probability/cumulative distributions plots.











Display 4.3" touch, 480x800 px, colour TFT, high brightness, sunlight readability. Auto brightness. ON/OFF/MENU key with RGB backlight; Function keys (2x); Multi-colour Status Indicator. Keyboard

Rechargeable battery pack, Li-Ion polymer, 9000 mAh. PCM circuit for battery protection **Battery** Type

> Operating time > 24h

Wireless Wi-Fi Embedded Wi-Fi module (IEEE 802.11 b/g/n), for web communication and time sync

> GSM (1) Embedded 4G-LTE modem module for web communication and time sync

USB-C Hardware USB-C, CD (Communication Device)

interface RJ45 10/100 Ethernet for web communication and time sync Ethernet

> Aux RJ12: auxiliary connector for external devices as Meteo stations (Meteo interface (1))

Audio I/O 3.5 mm 4-pin audio jack: audio I/O and trigger I/O

Localization GPS(1) Location tracking, time synchronization

Physical Dimensions: 304x86x38 mm. Weight: 505 g (incl. batteries). Dust and water-resistant case (IP Rating

pending). Standard 1/4" tripod mount thread.

Language English, Italian (others TBA)

System Status bar Battery, GPS, Wi-Fi/Lan/4G conn., Cloud conn.level, uload/dload, notifications, date/time, active storage

media, remaining storage, overload/underload, audio recording, active measurement mode

Monitor Battery level [%], device temp [°C], pressure [hPa], charge voltage, pre temp [°C]

Via USB connection or Over-the-air (OTA)⁽¹⁾ updates of firmware and new options. Fw/Options upgrade

IEC Acoustic Sound Level Meter standards

IEC 61672-1 (2013) class 1

IEC 60651 (1979) plus Amendment 1 (1993-02) and Amendment 2 (2000-10), type 1

IEC 60804 (2000-10) type 1

Octave and fractional octave band filters

IEC 61260-1 (2014)

ANSI Sound Level Meter

ANSI S1.4-1983 plus ANSI S1.4A-1985 Amendment type 1 (sound level meter)

ANSI/ASA S1.4-2014 class 1 ANSI S1.43-1997 type 1

Octave and fractional octave band filters

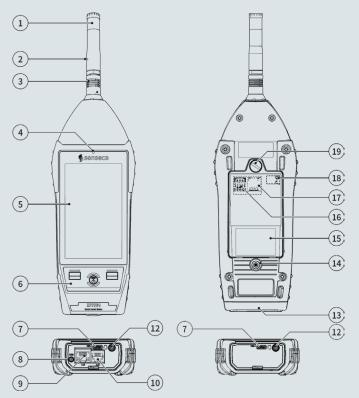
ANSI/ASA S1.11-2014 Part 1

Software Desktop Noise Studio NS-ENS: environmental noise analysis

> Web applications Noise Studio NS-Storage: storage and display of measurement data

> > Noise Studio NS-Monitor (1): remote management of compatible devices





XPT801 with OH3A hardware option connector panel

XPT801 base version connector panel

- 1 Microphone capsule
- 2 Preamplifier
- 3 Push-pull connector
- 4 Light sensor
- 5 Touch Display
- 6 Keyboard
- 7 USB-C connector
- 8 GSM external antenna connector (optional)
- 9 LAN socket (optional): RJ45 type connector
- 10 AUX (optional): connector RJ12 type, for connection to external devices
- 12 Connector for audio output/filtered trigger I/O: Ø 3.5 mm jack socket
- 13 Rubber protection for connectors
- 14 1/4" threaded hole for stand
- 15 Battery compartment
- 16 SIM slots (TBA)
- 17 Micro SD card slot (TBA)
- 18 Battery connection
- 19 Battery compartment opening/closing screw

Ordering codes

XPT801 Sound Level Meter can be ordered as base model and additional functionalities can be added later as retrofit.

XPT801 Class 1 sound level meter, including

WS90 windshield, standard small carrying case, USB-C cable, conformity

certificate

Included in base model

XPT801-OH1L MC801 microphone (25mV/Pa) +

MP801 preamplifier set

XPT801-OF3 Statistic analyzer

XPT801-OF8A Event Detector

XPT801-OF13B Advanced datalogger

NS-STORAGE NS-Storage web service

Additional hardware options

XPT801-OH1 MP800-MC800 microphone set

XPT801-OH3A Monitor module

XPT801-OH4 Outdoor measurements, CIC

management, preamplifier heater power

supply

Additional firmware options

XPT801-OF1 1/1 + 1/3 Octave bands Advanced

Spectrum analyzer

XPT801-OF1A 1/1 Octave bands

Spectrum analyzer

XPT801-OF4 Audio Recording

XPT801-OF5S Push Automatic data upload XPT801-OF9 Noise Ratings calculation

Desktop / web applications

NS-ENS "Environmental Noise Studio" desktop

application module

Accessories

HD2020 Class 1 sound calibrator

WSO Outdoor microphone protection

CPL-4... Microphone extension cable. Available

length 5 or 10 m.

Upcoming releases

XPT801-OH3M 4G network module with GPS
XPT801-OF5A Measure Monitor web service
XPT801-OF13M Meteo parameters datalogger

